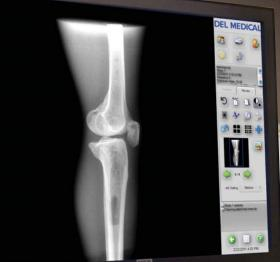
DELWORKS DIGITAL RADIOGRAPHY MEDICAL

A complete DR solution for new or existing radiographic suites.



2

الله م



DELWORKS DR Medical Upgrade Package



If you are thinking of taking the next step to digital radiography, consider a DelWorks Medical DR Upgrade Package. Whether you are converting an existing general radiographic room to digital or are looking for a complete DR integration package for a new DR suite, DelWorks is the easy and affordable way to advance to digital.

The Digital

advantage

DR digital imaging benefits patients and healthcare providers alike. For hospitals and imaging centers, DR is faster than both film and CR and speeds workflow. This results in increased overall efficiency. Some of the time-saving benefits of DR that are immediately evident include:

- Technologists capture higher quality images in less time
- Minimized need for repeat exposures with exam specific image processing algorithms
- Decreased procedure times resulting in increased patient throughput
- Eliminates film, processor and film processing chemicals
- Patient-side image processing and enhancement
- Image sharing via PACS for expedited diagnosis

Everything You Need to Advance to DR



Your choice of a 14" x 17" portable or 17" x 17" fixed flat panel detector for your DR Package. The innovative 14" x 17" portable detector will easily retrofit into your existing table or wallstand, making it an immediate replacement for CR plates and conventional films. The cabled, portable detector allows for easy movement from the table to the wall stand in seconds, eliminating the need for expensive dual-detector configurations.

For fixed detector configurations, choose from our Varian or Toshiba flat panels. Our imaging specialists will work with you to determine the best solution based on the needs of your facility. The portable detector moves easily between table and wall stand for efficient patient throughput.



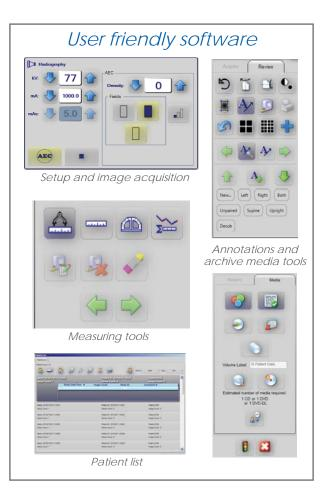


Acquisition Station

medical grade for efficient diagnosis

After exposure, images display in less than 1 second on the Barco 19" TFT, color LCD clinical review display. This 1280 x 1024 resolution display with touch screen interface is DICOM compliant providing more accurate grayscales and better contrast than standard monitors.

The Dell Optiplex 780 small form factor desktop PC provides a stable platform required for medical imaging applications with a small footprint for easy installation into existing control room settings. Equipped with Intel Core 2 Duo 3.0 Ghz processor, 4GB RAM, and a 250GB hard drive to ensure optimal performance and productivity.





Display rotates to landscape or vertical.

DelWorks

acquisition & processing software

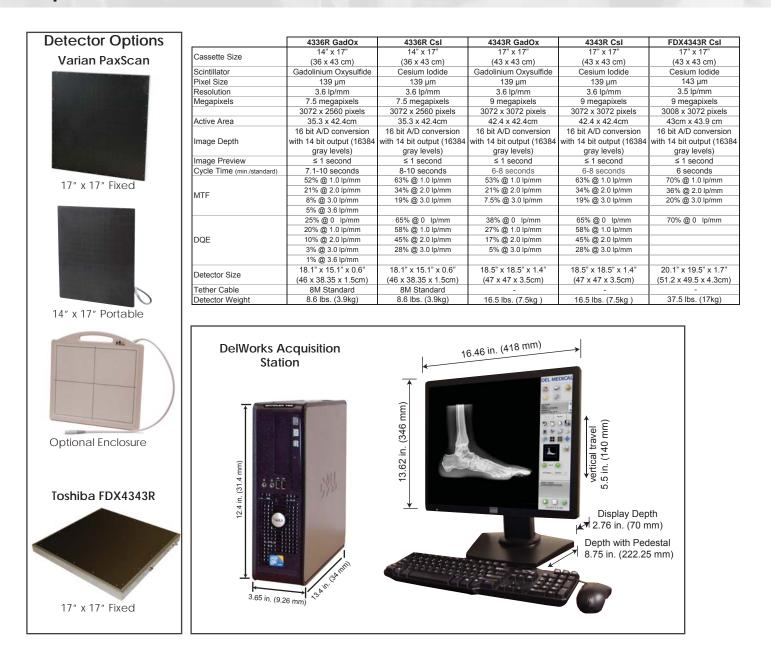
A fully integrated, Windows-based user interface for every step of the examination procedure, including:

- Anatomical programming
- Advanced image processing and algorithms
- QA and post processing of acquired images
- Network connectivity for patient selection
- DICOM Store, DICOM Print and DICOM Modality Worklist
- Image Stitching (optional)



Superior image quality.

DEL MEDICAL Specifications



Please contact Del Medical for more information on digital upgrades and complete digital systems. Our imaging specialists will be happy to assist you in determining the best solution for your practice.

Del Medical is an ISO 13485 & ISO9001 Certified Facility. Specifications are subject to change without notice.



Toll Free: (800) 800-6006 Fax: (847) 288-7011 Email: info@delmedical.com www.delmedical.com 50 N. Gary Ave., Suite B, Roselle, IL 60172 Toll Free: (800) 261-9808 Fax: (914) 835-6111 Email: info@umgxray.com www.umgxray.com 28 Calvert Street, Harrison, NY 10528